NOTES:

1. ALL WALL SURFACES TO BE MASONRY U.N.O.
2. ALL ROOF PITCHES TO BE AS NOTED
3. PROVIDE REQ'D SUPPORT AT ROOF RAFTERS FOR BRICK BEARING ON WOOD
4. SEE SPECIFICATIONS FOR USE OF DIVIDED LITE WINDOWS ON ALL ELEVATIONS
5. THIS HOUSE WAS DESIGNED WITH A 18" (NOM) TALL FLOOR SYSTEM (JOIST AND DECKING COMBINED) IF ANOTHER FLOOR SIZE IS TO BE USED, BUILDER IS TO ADJUST STAIR HEIGHT AND PLATE HEIGHTS WHICH ARE AFFECTED BY THE DIFFERENCE.

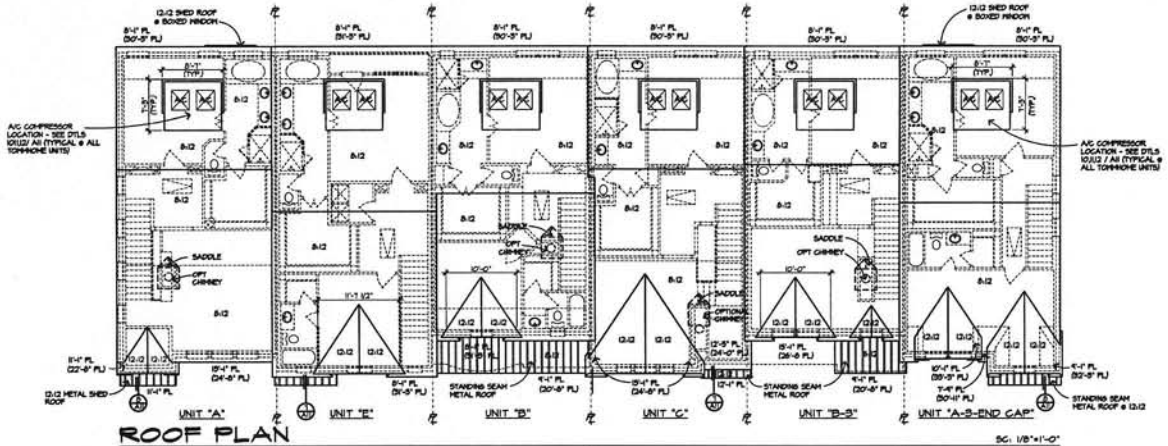

ROOF PLAN

SC: 1/8"=1'-0"

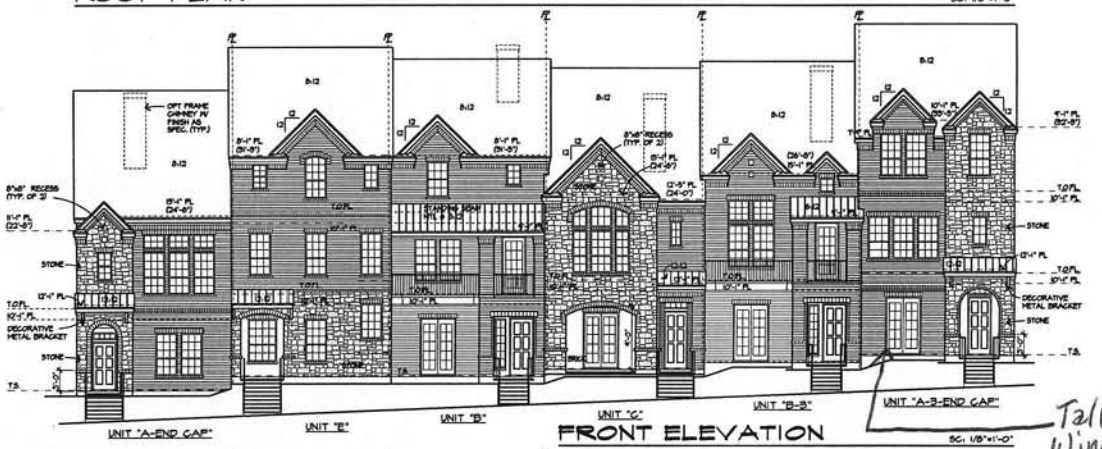

FRONT ELEVATION

SC: 1/8"=1'-0"

Tall Windows No French Doors

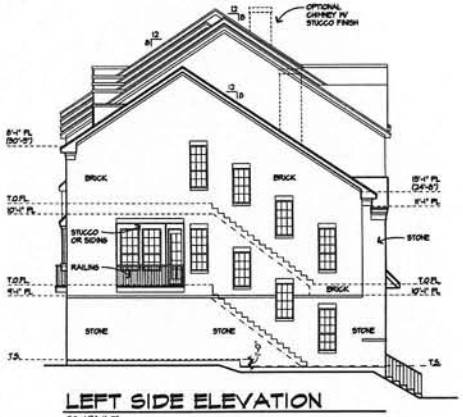

LEFT SIDE ELEVATION

SC: 1/8"=1'-0"

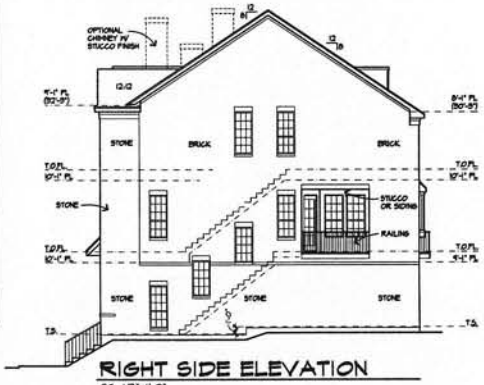

RIGHT SIDE ELEVATION

SC: 1/8"=1'-0"

REAR ELEVATION

SC: 1/8"=1'-0"

COPYRIGHT 2010 GUNN DESIGN, LLC

Any reproduction of these prints is prohibited by Federal Copyright Law. Copyright 2010 Gunn Design, LLC. No alterations shall be allowed to the design without the written consent of Gunn Design, LLC.

DESIGNER DISCLAIMER: We have exercised good effort and care in the creation of this home design and the preparation of these construction drawings. However, Gunn Design, LLC has not been contracted to provide personal construction, job supervision or field inspection services. Variations in the building system from Design, LLC assumes no responsibility for any damage, injury and or failure resulting from such variations. It is the building system the